## **Exhibit 3.1 Demographic Characteristics of Sheltered Homeless Persons**

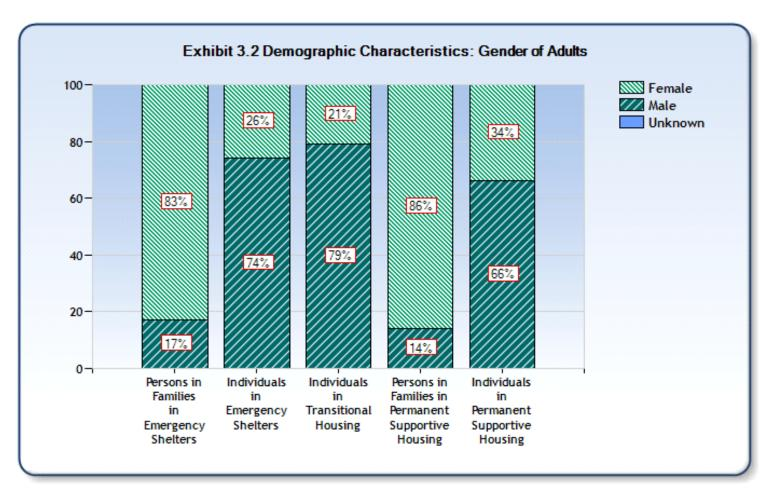
Reporting Year: 10/1/2016 - 9/30/2017
Site: Broome County/City of Binghamton

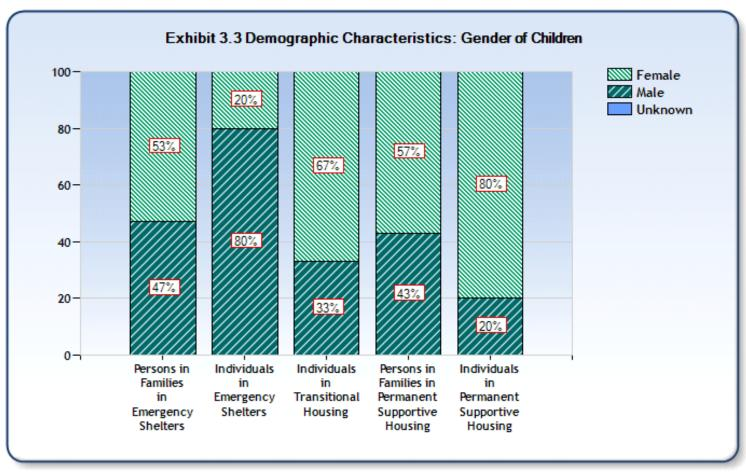
Characteristics	Persons in Families in Emergency Shelters	Persons in Families in Transitional Housing**	Persons in Families in Permanent Supportive Housing	Individuals in Emergency Shelters	Individuals in Transitional Housing	Individuals in Permanent Supportive Housing
Number of Sheltered Homeless	Buciters	Housing	Housing	Siletters	Housing	Housing
Persons <sup>1</sup>	511		115	969	231	206
		<u> </u>				
Number of Sheltered Adults <sup>2</sup>	207		44	963	214	200
Number of Sheltered Children	304		69	5	15	5
Gender of Adults						
Female	83%		86%	26%	21%	34%
Male	17%		14%	74%	79%	67%
Unknown	0%		0%	0%	0%	0%
Gender of Children						
Female	53%		57%	20%	67%	80%
Male	47%		43%	80%	33%	20%
Unknown	0%		0%	0%	0%	0%
Ethnicity						
Non-Hispanic/non-Latino	83%		92%	92%	95%	93%
Hispanic/Latino	14%		8%	8%	8%	7%
Unknown	3%		0%	0%	0%	0%
Race						
White, non-Hispanic/non-Latino	50%		68%	69%	77%	77%
White, Hispanic/Latino	5%		3%	3%	2%	3%
Black or African American	41%		28%	25%	17%	17%
Asian	1%		0%	1%	0%	1%
American Indian or Alaska Native	0%		2%	1%	0%	0%
Native Hawaiian or other Pacific Islander	0%		0%	1%	0%	0%
Several races	3%		0%	1%	3%	1%
Unknown	0%		0%	0%	0%	0%
Age						
Under 1	7%		8%	0%	0%	0%
1 to 5	25%		25%	0%	0%	0%
6 to 12	19%		20%	0%	0%	0%
13 to 17	9%		7%	0%	7%	2%
18 to 24	11%		7%	18%	15%	8%
25 to 30	12%		9%	22%	19%	13%
31 to 50	17%		23%	41%	35%	40%
51 to 61	0%		1%	15%	19%	24%
62 and older	0%		0%	4%	5%	13%
Unknown	0%		0%	0%	0%	0%

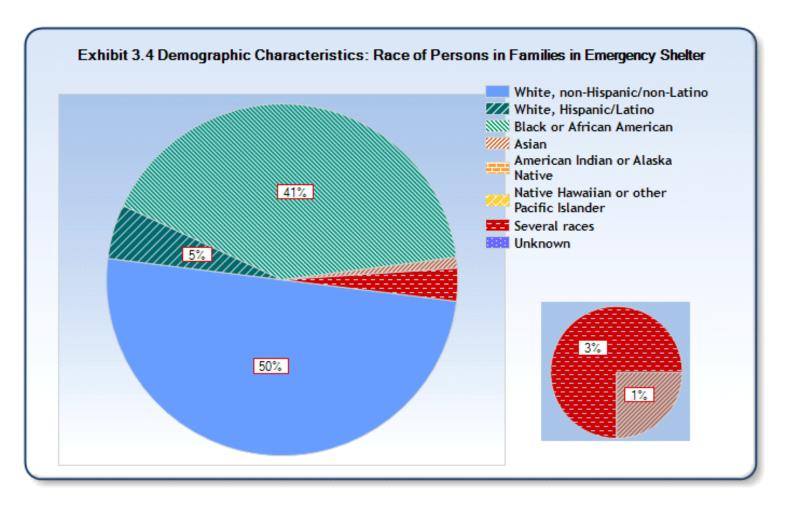
Characteristics	Persons in Families in Emergency Shelters	Persons in Families in Transitional Housing**	Persons in Families in Permanent Supportive Housing	Individuals in Emergency Shelters	Individuals in Transitional Housing	Individuals in Permanent Supportive Housing
Persons by Household Size						
1 person	0%		0%	99%	100%	92%
2 persons	30%		37%	1%	0%	5%
3 persons	35%		37%	0%	0%	1%
4 persons	18%		10%	0%	0%	2%
5 or more persons	17%		17%	0%	0%	0%
Unknown	0%		0%	0%	0%	0%
Veteran (adults only)						
Yes	0%		7%	5%	7%	10%
No	100%		93%	95%	93%	90%
Unknown	0%		0%	0%	0%	0%
Disabled (adults only)						
Yes	35%		63%	62%	71%	86%
No	65%		37%	38%	29%	14%
Unknown	0%		0%	0%	0%	0%

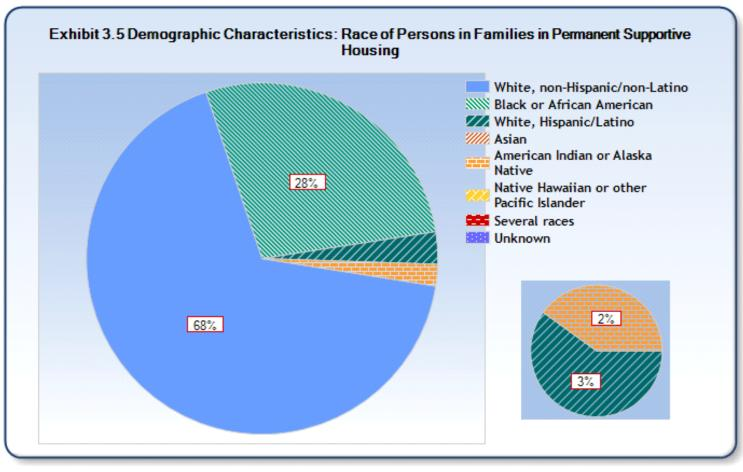
<sup>&</sup>lt;sup>1</sup> This is the number of sheltered homeless persons from your community's raw data. These numbers do not include persons that are served by "victim service providers," including rape crisis centers, battered women's shelters, domestic violence transitional housing programs, and other programs whose primary mission is to provide services to victims of domestic violence, dating violence, sexual assault, or stalking.

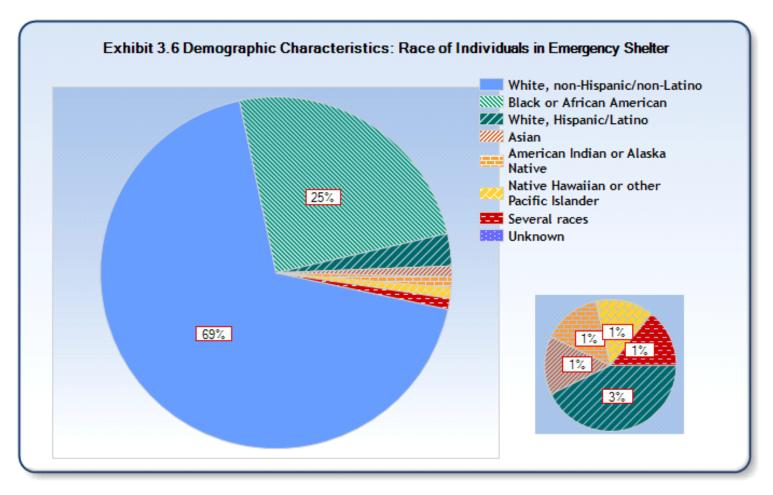
<sup>&</sup>lt;sup>2</sup> This is the number of sheltered homeless adults from your community's raw data. These numbers do not include persons that are served by "victim service providers," including rape crisis centers, battered women's shelters, domestic violence transitional housing programs, and other programs whose primary mission is to provide services to victims of domestic violence, dating violence, sexual assault, or stalking.

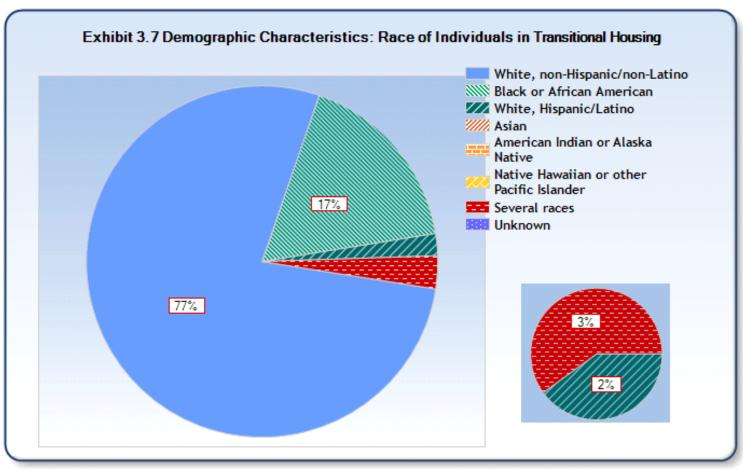


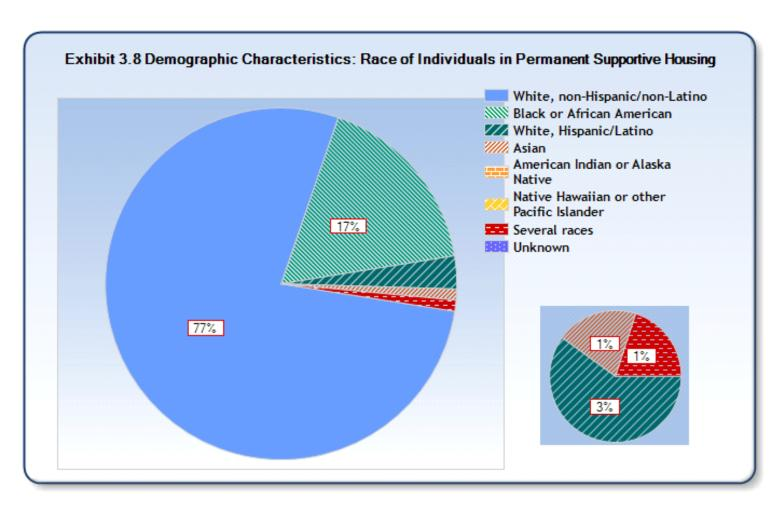


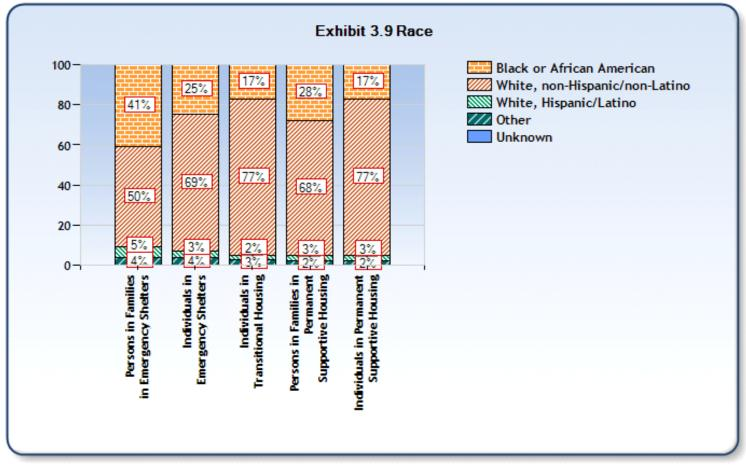


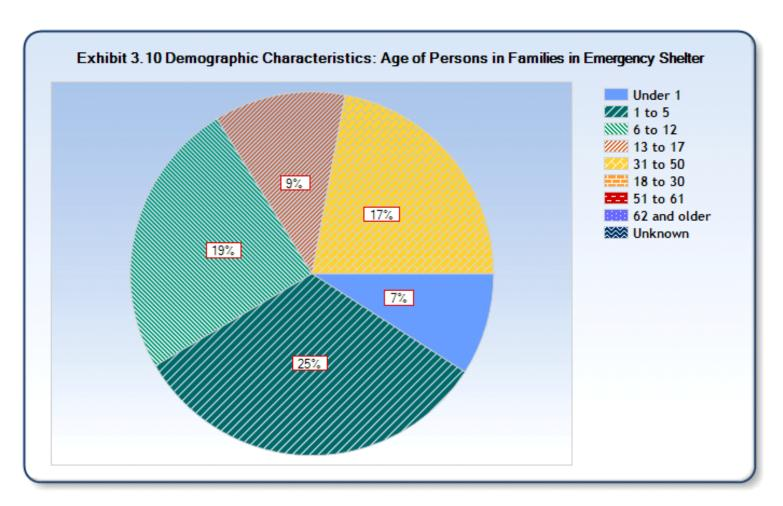


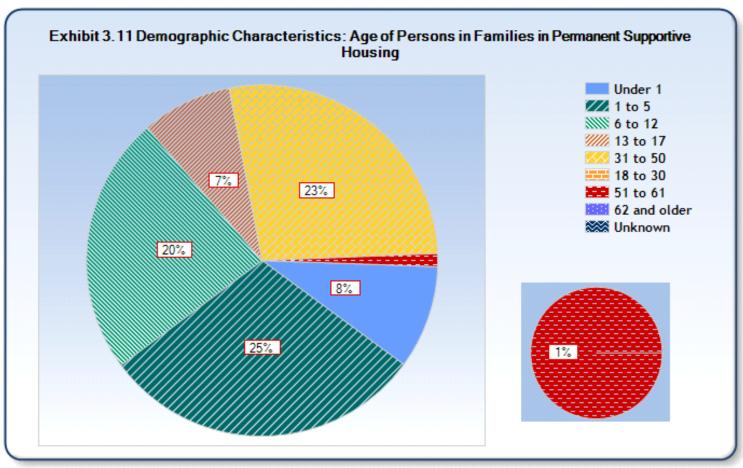


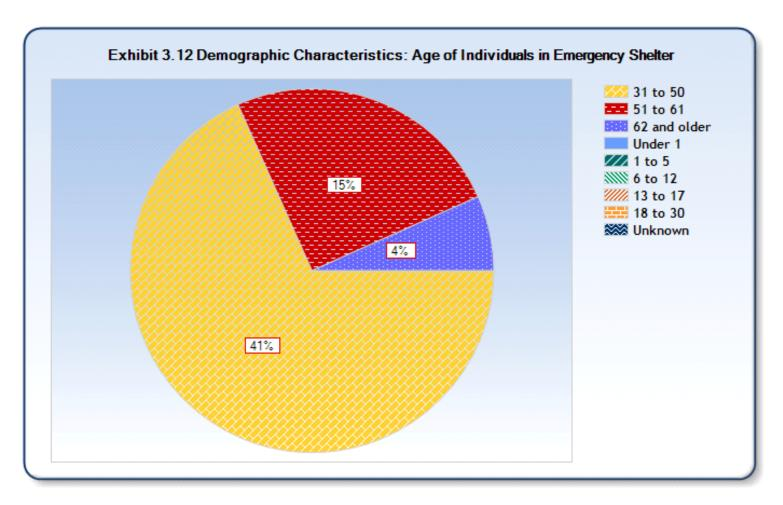


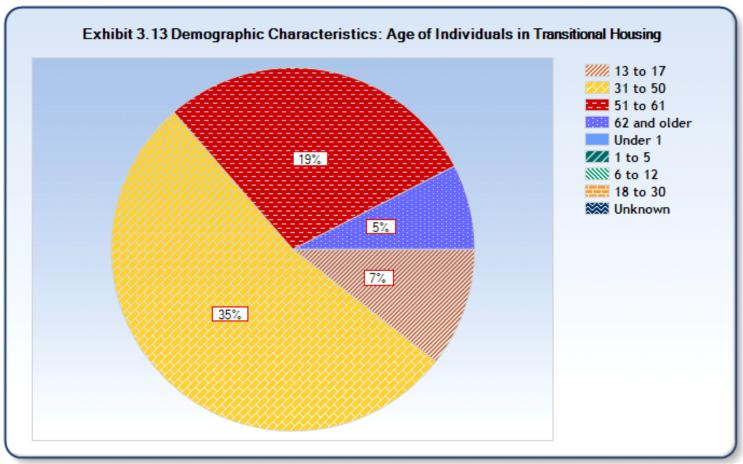


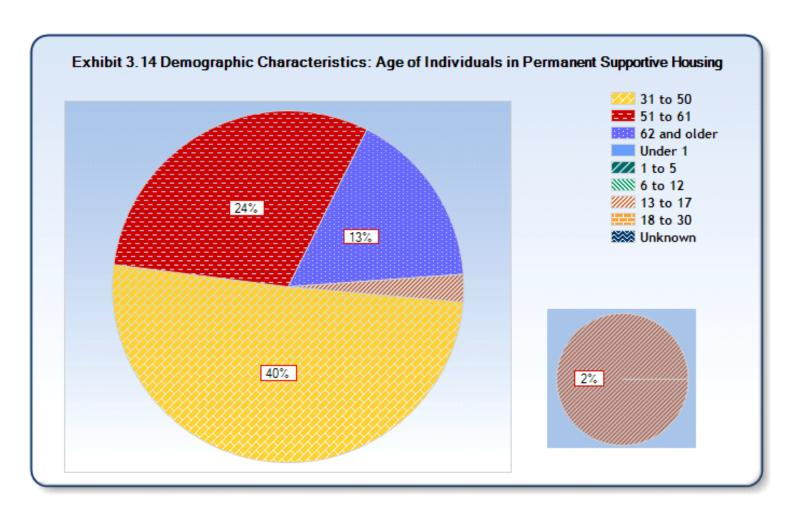


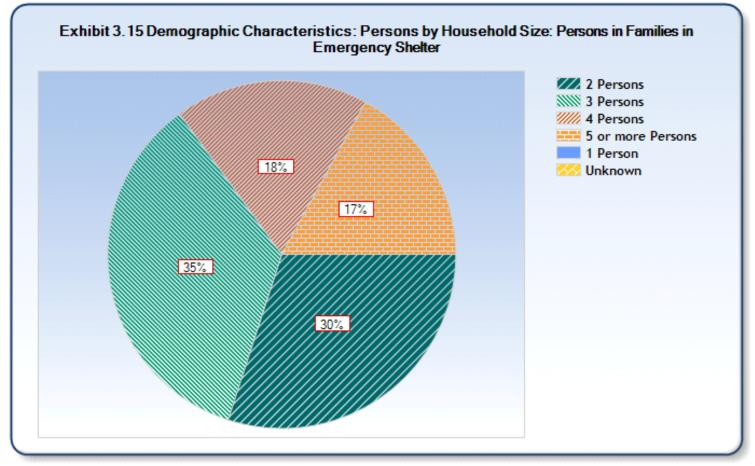


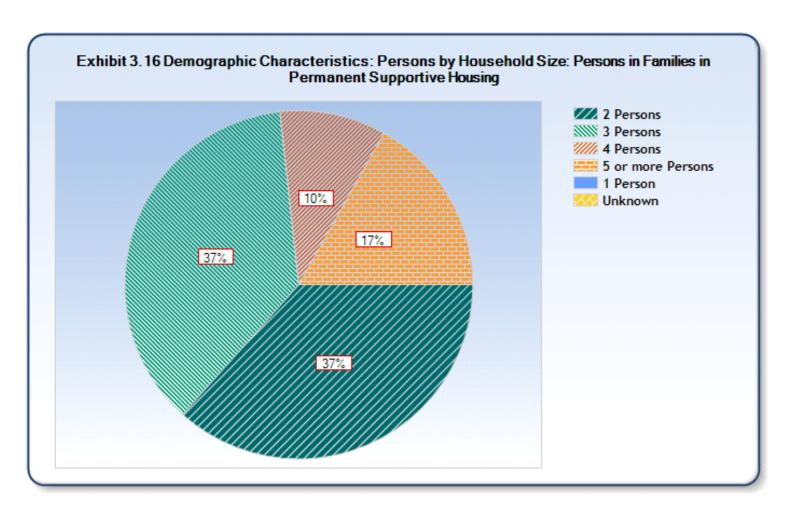


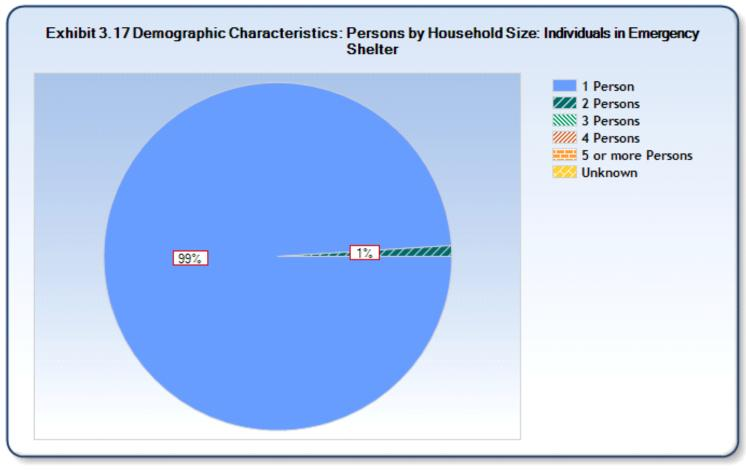


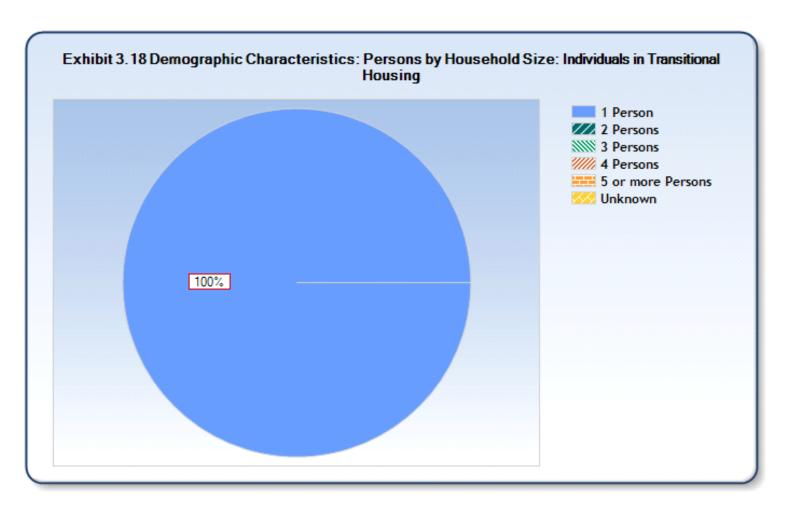


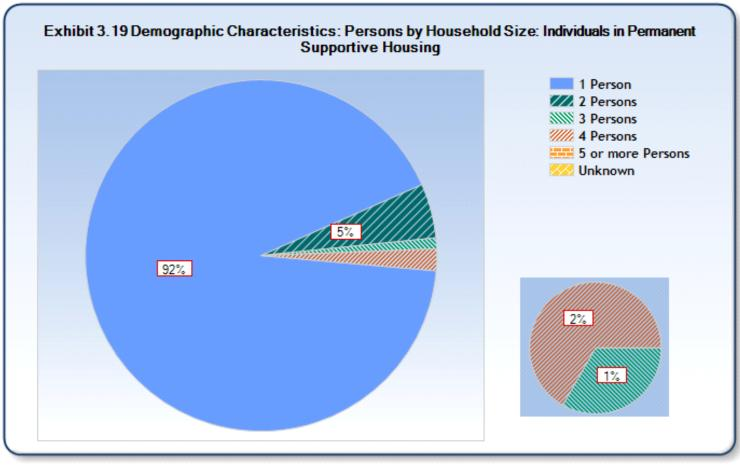


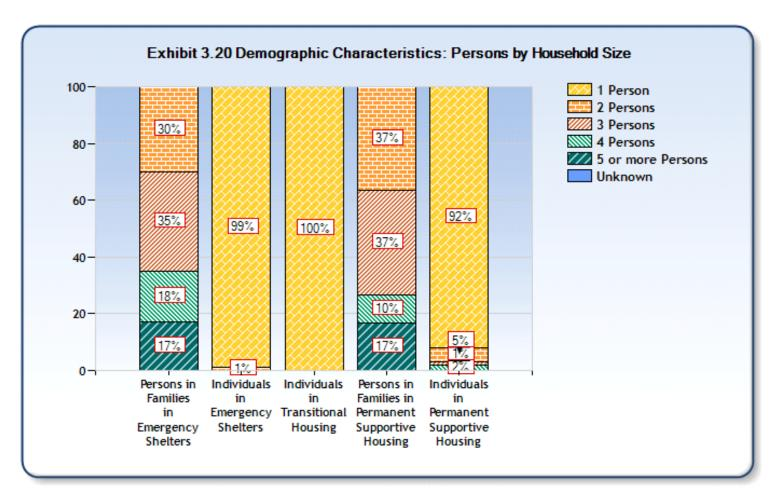


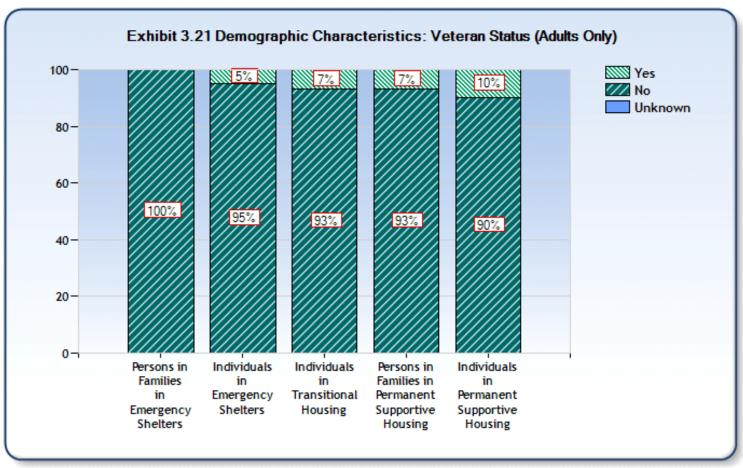


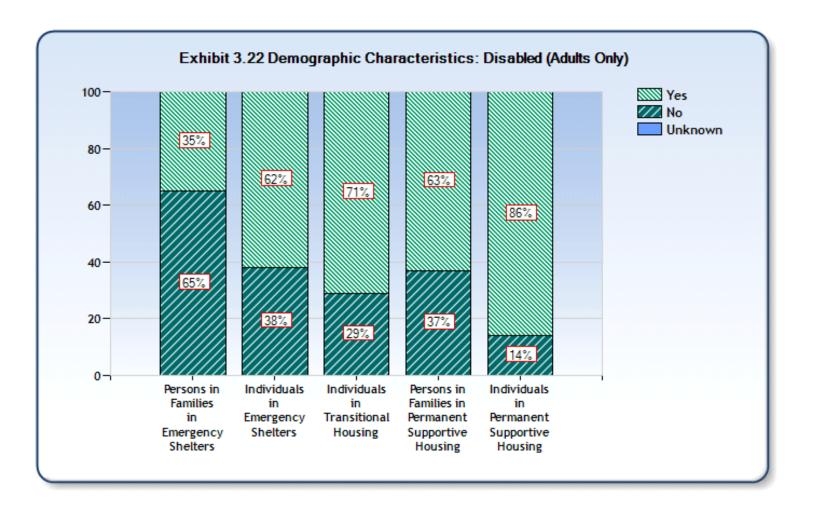












<sup>\*\*</sup>Data in this category did not meet minimum participation criteria for participation in HUD's Annual Homeless Assessment Report.

U.S. Department of Housing and Urban Development Office of Special Needs Assistance Programs

451 Seventh Street, SW Room 7262 Washington, DC 20410

Developed under contract with the U.S. Department of Housing and Urban Development